

Academic & Student Affairs Committee Provost's Report



Student Survey


- 2,852 Responses (26% Response Rate)
- Balance and Distribution of Course Delivery Options
- Adequate Resources and Support
 - Quiet Spaces
 - Technology
 - Peer Interactions
 - Faculty Interactions, Availability, and Communication
- Course Content and Volume of Work



Faculty Survey

- 383 Responses (56% Response Rate)
- Course Delivery Methods Applied
- Perceived Success of Chosen Delivery Modality
- Adequate Resources and Support
- Course Delivery Pace
- Perceived Ability to Communicate Effectively with Students
- Perceived Ability to Create and Design Flexible Courses
- Suggestions on Future Course Delivery Modalities to Ensure Student Success






Update on New Academic Programs



Program	LON (Pre-Proposal) Approved by Board of Trustees	LON (Pre-Proposal) Approved by THEC Commission	NAPP (Full Proposal) Approved by Board of Trustees	NAPP (Full Proposal) Approved by THEC Commission	Current Status
Master of Accountancy (MACC)	N/A (approved prior to the transition to an autonomous governing board)	N/A	N/A (approved prior to the transition to an autonomous governing board)	January 2017	Enrollment initiated Fall 2017 (partial implementation due to university budget restrictions) 2019-20 admissions: 70 applications, 47 admissions Fall 2020 enrollments: 43 (NAPP projected 30-35 for year 3) 2019-20 degrees conferred: 22 (NAPP projected 26 for year 3). Accredited by AACAB Sept 2019.
Doctorate of Nurse Practitioners (DNP)	N/A (approved prior to the transition to an autonomous governing board)	N/A	N/A (approved prior to the transition to an autonomous governing board)	March 2017	Enrollment initiated Fall 2017 2019-20 admissions: 39 applications, 24 admissions Fall 2020 enrollments: 40 (NAPP projected 62 for year 2) 2019-20 degrees conferred: 2 (NAPP projected 0 for year 2) Accredited by CCNE June 2019
PhD Counseling and Supervision	December 2017	February 2018	September 2018	July 2019	Enrollment initiated Fall 2020. Fall 2020 admissions: 23 applications, 11 admissions. Fall 2020 enrollment: 6 (NAPP projected 7)
Master of Science Engineering Management (MSEM)	March 2018	May 2018	September 2018	July 2019	Enrollment initiated Fall 2020 Fall 2020 admission: 20 applications, 14 admitted Fall 2020 enrollment: 14 (NAPP projected 15)
Master of Science Community Health and Nutrition	March 2019	May 2019	June 2020	July 2020	Enrollment to be initiated Fall 2021.
Master of Science Sustainable Agriculture	March 2019				After discussions with THEC, LON submission postponed to focus energies on MS Community Health and Nutrition
Bachelor of Science Fine Arts	December 2019				Based on input from the potential accrediting bodies (NASM and NASAD), the LON is being resubmitted to THEC for two academic programs (BS Music and BS Studio Arts)






Revisions to TTU Policy 260

Requirements for a Baccalaureate Degree and Graduation





Counseling Center Update on Mental Health Services



Tennessee Tech Counseling Center

Short term, solution-focused, therapeutic interventions for students

Free services offered to all students enrolled at Tennessee Tech

Crisis Counseling
Personal Counseling
Premarital Counseling
Group Counseling
Prevention Services
Workshops/Campus Outreach
Consultation Services

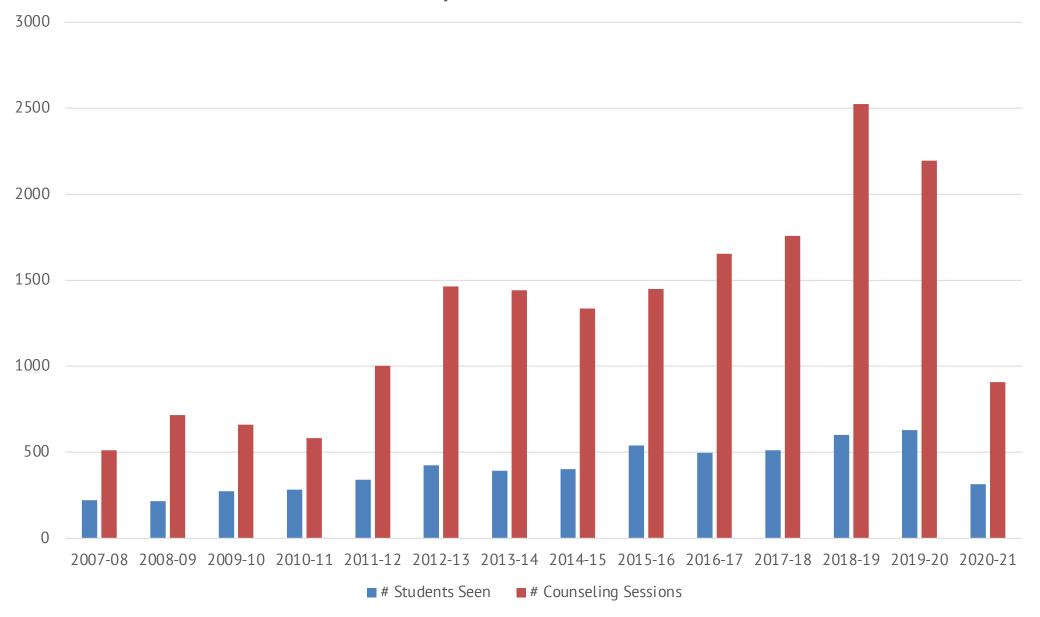


Additional Services

- Crisis Line (available afterhours, holidays and weekends)
- Virtual Counseling Sessions (through HIPPA compliant Zoom)
- Online Appointment Scheduling
- WellTrack Self-Help Interactive Therapy
- Mental Health Screeners (for depression, anxiety, eating disorders, PTSD, alcohol issues, etc.)
- Community Referrals (for students seeking services outside of the Counseling Center)



Number of Students Seen and Counseling Sessions Conducted by Academic Year





Top 6 Reasons Students Visit the Counseling Center

Anxiety/Depression	33%
Coping/Life Management	26%
Relationship Issues	4%
Suicidal Ideation	3%
Academic	2%
Social Skills Anxiety	1%



Fall Semester	# of FTE	Student Enrollment	Counselor to Student Ratio
TTU 2019	5	10,140	1:2028
TTU 2020	5	10,177	1:2035
IACS Standards	10.17	10,177	1:1000
IACS Minimum Standards	6.78	10,177	1:1500



