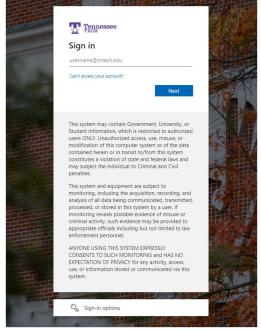
How to Sign Up for Direct Deposit

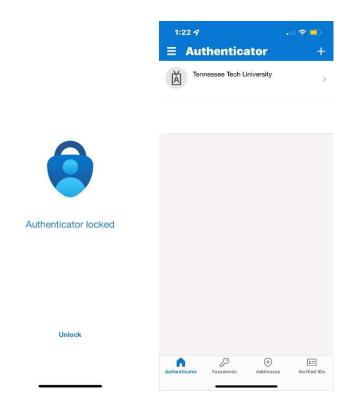
- 1. Go to http://www.tntech.edu/eo
- 2. Click *Enter Secure Banner Web Self Service* to log into Eagle Online. Use your T# and your Eagle Online PIN. Be sure to include the capital letter "T" in your T#.



Login to Tech Express using your Username and Password Note: Username is the first portion of your student email (jasmith42)

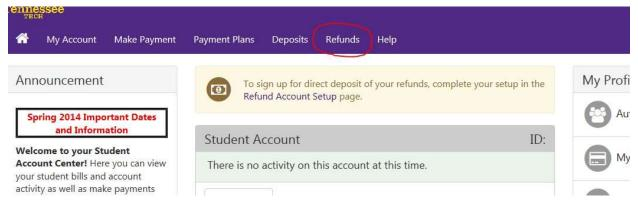


Note: After signing in to Tech Express it will prompt you to use your Mobile Authenticator App



Note: After logging into Tech Express you will select the Eagle Tab and follow the steps below:

- 3. Click Student.
- 4. Click Student Account.
- 5. Click Enter/View Direct Deposit/View Monthly Statement.
- 6. Click Continue.
- 7. You will be redirected to ePay, which is where you will enter your direct deposit information. Click *eRefunds*.



Tennessee Tech University Bursar's Office (931) 372-3311 – bursar@tntech.edu 8. Click Set up Account.

Set Up Account

- 9. Enter all required account information.
- 10. Read the Refund Agreement and click *I Agree* then *Continue*.
- 11. The following page should confirm that your refund account has been set up.