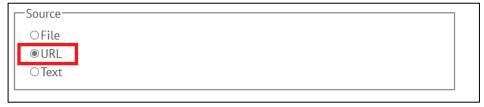
This document outlines the steps for how to use Awesome Access with a URL.

Awesome Access

Awesome Access is a program available to the faculty and students of TN Tech on the website that will make any file, URL, or text accessible following four steps. The program sends the completed accessible file in your preferred format to your specified email address.

Converting from a URL

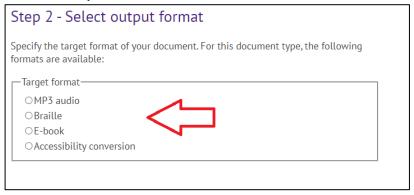
- 1. Go to Awesome Access (tntech.edu)
- 2. Select URL from the source box



3. Enter a valid URL and select Fetch and upload

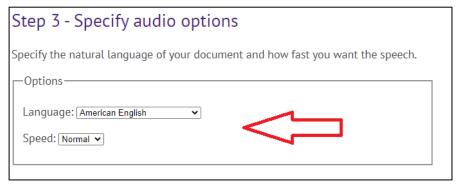


4. Select the output format



5. Select audio options (defaulted to American English with Normal speed)

Awesome Access 2



6. Enter your email address and select Submit. When the file is ready, it will be sent to your email.

