
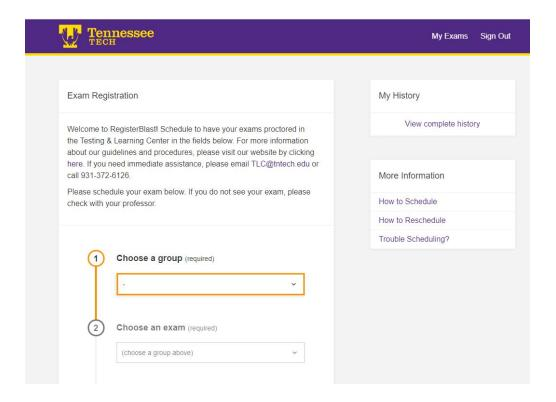
Registering for an Exam-TNTECH Students

1. For first time users, register for RegisterBlast using your TNTECH login credentials by following this link: TNTECH RegisterBlast

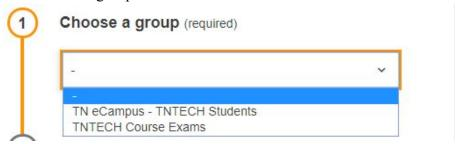


Please note that as a Tech student you must sign in, or you will not be able to register for an exam. If you are unable to register or login, please contact tlc@tntech.edu for assistance.

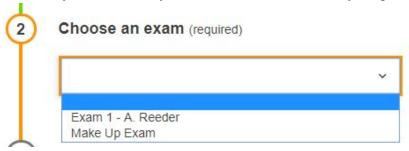
2. Once logged in, you will see this screen:



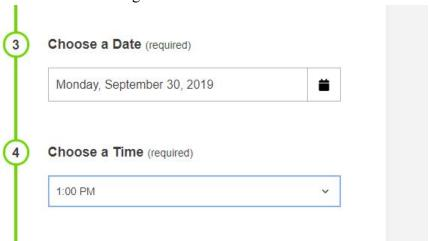
3. You will need to select a group.




4. Select your exam. If you do not see your exam listed, check with your professor.



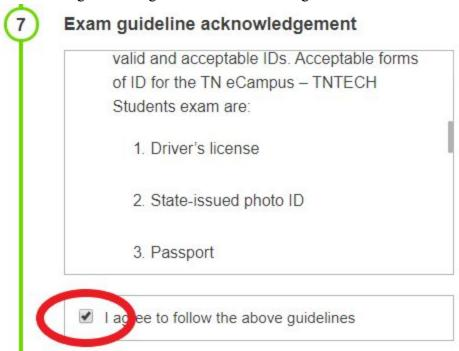
- 5. If you have accommodations, your accommodations should already be listed. If you do not see your accommodations, please contact tlc@tntech.edu.
- 6. Then choose a date and time to register for the exam.



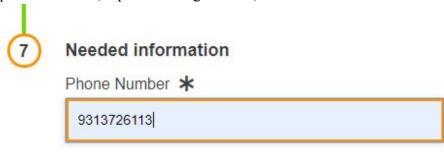
7. Your name and email should be auto-populated under "Who is taking this exam?" If not, please contact tlc@tntech.edu.



8. You must read and agree to the guidelines in order to register.



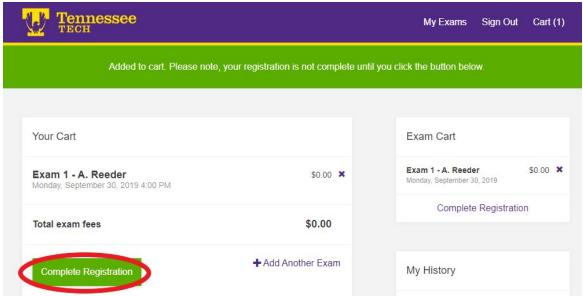
9. Enter a phone number (required for registration).



10. Click "Add to Cart."



11. Once you click "Add to Cart," you will be taken to a new page, which is your cart. You must click "Complete Registration" in order to register for this exam.



12. Once you click "Complete Registration," you will see the on-screen confirmation, and a confirmation email will be sent to you.

